

Performance management updates

MPO/RPA Quarterly September 21, 2022



2

Topics

- Iowa DOT PM2/PM3 Draft Targets
- Notice of Proposed Rulemaking for Greenhouse Gas Performance Measure

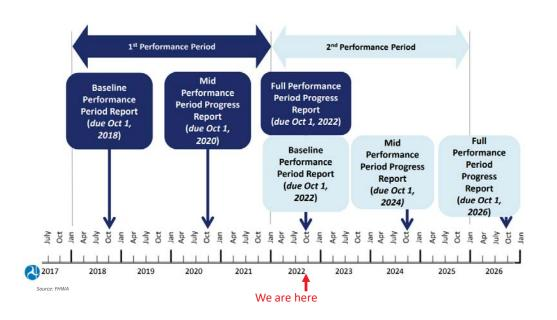


FHWA Performance Measures

	Topic	Performance measure(s)
PM1	Safety	-Number of fatalities -Rate of fatalities -Number of serious injuries -Rate of serious injuries -Number of non-motorized fatalities and non-motorized serious injuries
PM2	Pavement	-Percentage of pavements of the Interstate System in Good condition -Percentage of pavements of the Interstate System in in Poor condition -Percentage of pavements of the non-Interstate NHS in Good condition -Percentage of pavements of the non-Interstate NHS in Poor condition
	Bridge	-Percentage of NHS bridges classified as in Good condition -Percentage of NHS bridges classified as in Poor condition
PM3	System Performanc e	-Percent of person-miles traveled on the Interstate that are reliable -Percent of person-miles traveled on the non-Interstate NHS that are reliable
	Freight	-Truck Travel Time Reliability Index (Interstate only)



PM2/PM3 Timeline



4



Notes

- Discrepancy between data collection year and data reporting year
 - E.g., data collected in CY 2021 is submitted to the National Bridge Inventory (NBI) and Highway Performance Monitoring System (HPMS) in 2022
- Setting 2- and 4-year targets for data collection years 2023 and 2025
 - To 'make significant progress' must either meet target or improve upon baseline
 - · If targets are missed, the penalty is additional reporting
 - Interstate pavements and NHS bridges are also subject to minimum condition levels (separate from targets)
 - There will be an opportunity to adjust 4-year targets during CY 2024 reporting
- After state targets are set, MPOs have 180 days to set their own targets or support the state's
 - MPOs only set 4-year targets
 - No penalties for missing targets
 - MPOs report on targets/progress through their LRTPs

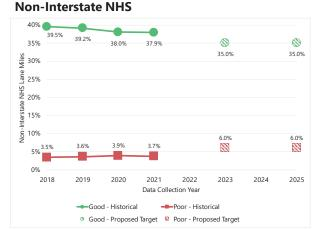


6

Pavement Condition – History and Targets

Interstate 70% __67.5% 58.8% 60% 55.0% 55.0% (3) 50% 40% 30% 50% Fig. 20% 10% 0.4% 0% 0.4% 2021 2022 2023 2025 2018 2019 2020 2024 Data Collection Year Good - Prior Target Good - Proposed Target ---Poor - Historical Poor - Prior Target Poor - Proposed Target

	Baseline (CY 2021)	Proposed 2-Year Target	Proposed 4-Year Target
Interstate – Good	58.8%	55.0%	55.0%
Interstate – Poor	0.4%	3.0%	3.0%

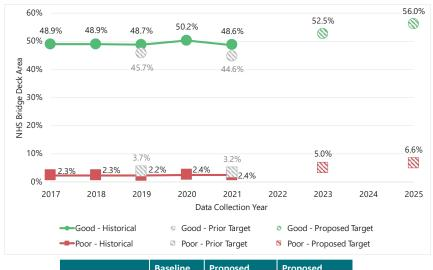


Prior targets not shown due to change in metric calculation

	Baseline (CY 2021)	Proposed 2-Year Target	Proposed 4-Year Target
Non-Interstate NHS – Good	37.9%	35.0%	35.0%
Non-Interstate NHS – Poor	3.7%	6.0%	6.0%



Bridge Condition – History and Targets



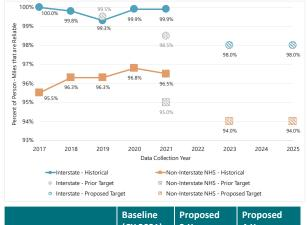
	Baseline (CY 2021)	Proposed 2-Year Target	Proposed 4-Year Target
NHS Bridges - Good	48.6%	52.5%	56.0%
NHS Bridges - Poor	2.4%	5.0%	6.6%



8

Reliability and Freight – History and Targets

Travel Time Reliability



Truck Travel Time Reliability Index



	Baseline (CY 2021)	Proposed 2-Year Target	Proposed 4-Year Target
Interstate	1.13	1.25	1.25



PM2/PM3 Next Steps

- Provided draft targets and methodology to MPOs for review and comment; comments due by 9/26
- Reviewing draft reports internally
- Submit two reports by October 1*
 - Full performance period report for CY 2018-2021
 - Discuss prior performance
 - Baseline performance report for CY 2022-2025
 - Discuss new targets
- MPOs will be notified when targets are established and their 180day target setting period begins



10

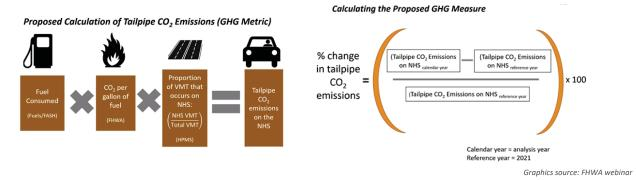
Greenhouse Gas
Notice of Proposed Rulemaking (NPRM)

^{*}Original deadline; will be extended due to FHWA issues with HPMS



Greenhouse Gas NPRM

- NPRM published July 15; comment period open until October 13
- Proposes establishment of a performance measure for percent change in tailpipe CO₂ emissions on the NHS



PIOWADOT

12

GHG NPRM

- Similarities to existing PM2/PM3 measures
 - Timeline and reporting structure
 - Metric calculation methodology and data sources are specific and straightforward
 - Penalty for missing target is to document the actions that will be taken to achieve the target
- Differences/concerns compared to existing PM2/PM3 measures
 - Not specifically required by law
 - The proposed rule would require declining/improving targets
 - The proposed rule alludes to the possibility of also requiring 8- and 20year targets
 - The proposed rule would require the targets to align with an administration policy goal
 - Calendar year 2021 may not be the most appropriate reference year due to rebounding VMT



GHG NPRM - Status

- Submitted initial Iowa DOT informal comments to AASHTO
- Review draft AASHTO comments and consider whether to submit formal comments from Iowa DOT to the docket
- MPOs are encouraged to comment on the NPRM if desired
 - https://www.federalregister.gov/documents/2022/07/15/2022-14679/national-performance-management-measures-assessingperformance-of-the-national-highway-system
- Would expect final rule to take months to be published
 - No action will be required by States or MPOs until a final rule is published



THANK YOU